


FYLS-5730UWC55-0.5W 2020.08.12 / A

PRODUCT SPECIFICATION

Model No.: FYLS-5730UWC55-0.5W

Features:

SMD Type
Size (mm):5.60*3.00*0.80
Emitting Color: White.
Lens Type: Yellow Diffused.
SMT package
Suitable for all SMT assembly and soldering method
Pb-free Reflow soldering application
RoHS Compliant
MSL:6





CUSTOMER APPROVED SIGNATURES	APPROVED BY	CHECKED BY	PREPARED BY

NINGBO FORYARD OPTOELECTRONICS CO., LTD.

Add:No. 666 Jinghua Road, Hi-tech Park, Ningbo, Zhejiang, China Tel: 0086-574-87933652 87927870 87922206 Fax: 0086-574-87927917 E-mail:Sales@foryard.com (General)

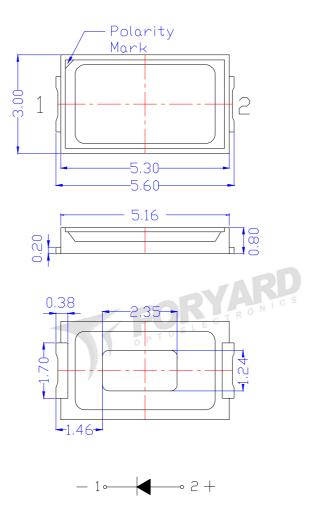
<u>Http://www.foryard.com</u>

Zip:315103

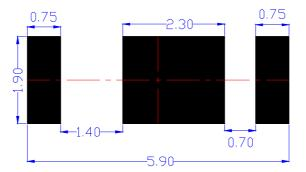


Model No.:	FYLS-5730UWC55-0.5W
Date / Rev.	2020.08.12 / A

Mechanical Dimensions



Recommend Soldering pad design(unit=mm)



Notes:

1. Dimension in millimeter, tolerance is ± 0.10 .

2.Angle:±5°

3. The specifications, characteristics and technical data described in the datasheet are subject to change without prior notice.

4. The drawing is different from the actual one, please refer to the sample.

Http://www.foryard.com



Model No.:	FYLS-5730UWC55-0.5W
Date / Rev.	2020.08.12 / A

■ Absolute Maximun Ratings(Ta=25°C)

Parameter	Symbol	MAX.	Unit
Power Dissipation	PD	500	mW
Peak Forward Current*	IFP	150	mA
Continuous Forward Current	IF	150	mA
Reverse Voltage	VR	5	V
Operating Temperature Range	Topr	-25~ +85	°C
Storage Temperature Range	Tstg	-35~ +85	°C

*1/10 Duty Cycle, 0.1ms Pulse Width

■ Typical Electrical &Optical Charcteristics(Ta=25°C)

Parameter	Symbol	Test Condition	Min.	Тур.	Max.	Unit
Forward Voltage	V _F	IF=150mA	2.8	3	3.4	V
Reverse Current	I _R	VR=5V			10	μA
Chromoticity accordinates	Х	IF=150mA		0.3325		
Chromaticity coordinates	Y	IF=150mA		0.3215		
Color temperature	ССТ	IF=150mA		5500		К
Luminous Flux	l _v	IF=150mA	60	65	75	Lm
Color Rendering Index	Ra	IF=150mA		80		
Viewing Angle	2θ _{1/2}	IF=150mA		120		Deg

Material

Item	Reflector	Wire	Encapsulate	Chip
Material	PPA	Gold	Silicone	InGaN/GaN

Note:

1.Luminous Intensity is based on the Foryard standards.

2.Pay attention about static for InGaN

■ The Luminous Intensity Grade of Products(Unit: mcd) ;Test Condition: IF=150mA,Ta=25°C

Code	B35	B36	B37
Luminous Intensity(Lm)	60~65	65~70	70~75

Tolerance of measurement of luminous intensity is ±15%

■ Forward Voltage Grade of Products (Unit: V); Test Condition: IF=150mA,Ta=25 °C

Code	7	8	9
Forward Voltage(V)	2.8~3.0	3.0~3.2	3.2~3.4

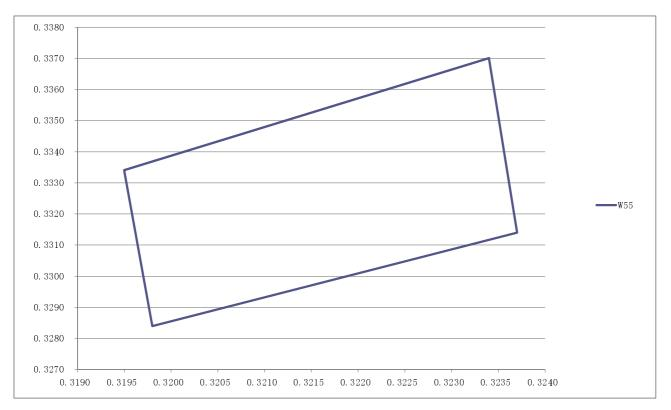
Tolerance of measurement of forward voltage is ±0.1V



Model No.:	FYLS-5730UWC55-0.5W
Date / Rev.	2020.08.12 / A

Chromaticity Coordinate Grade of White Chip-LED Products

Test Condition:@IF=150mA Ta=25℃

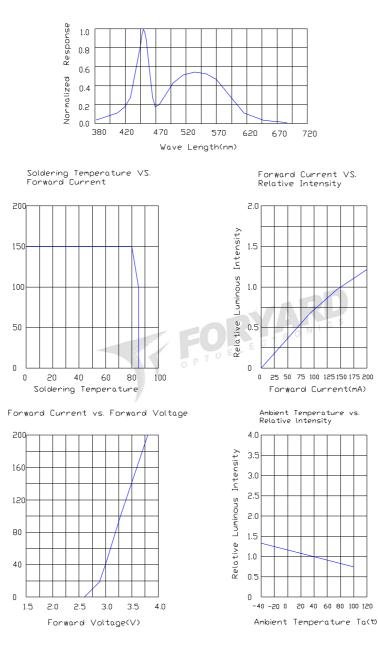


BIN	CIE	Тор	Right	Bottom	Left
WEE	Х	0.3234	0.3195	0.3198	0.3237
₩55	Y	0.3370	0.3334	0.3284	0.3314



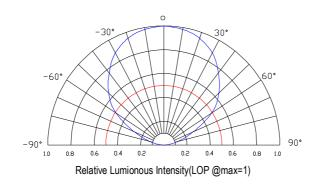
Model No.:	FYLS-5730UWC55-0.5W
Date / Rev.	2020.08.12 / A

Electrical-Optical Characteristics-



NOTE:25°C free air temperature unless otherwise specified

Radiation pattern-

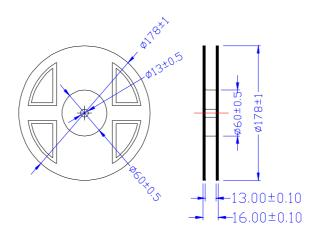




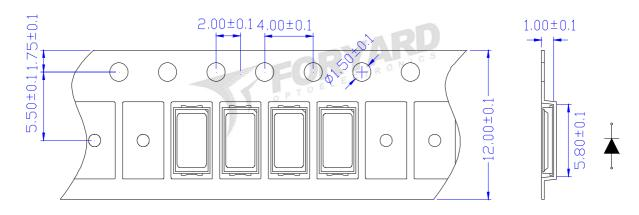
Model No.:	FYLS-5730UWC55-0.5W
Date / Rev.	2020.08.12 / A

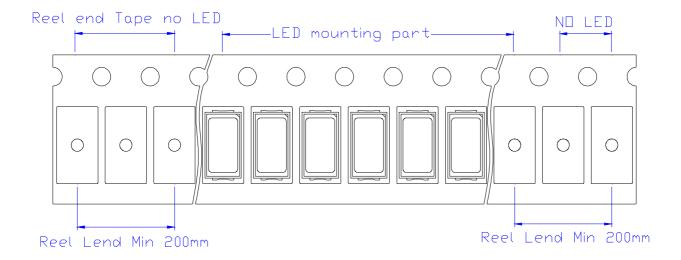
Package-

1. Reel Dimension



2. Tape Dimension





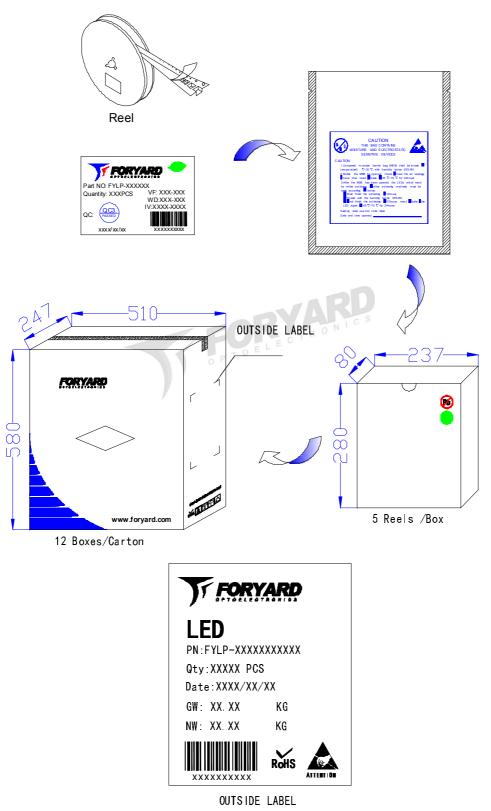
Notice:

1. Tolerance unless mentioned is \pm 0.2mm



Model No.:	FYLS-5730UWC55-0.5W	
Date / Rev.	2020.08.12 / A	

3.Packing Diagram



Notice:

1.Quantity:4000 PCS/Reel

2. The specifications are subject to change without notice. Please contact us for updated information.

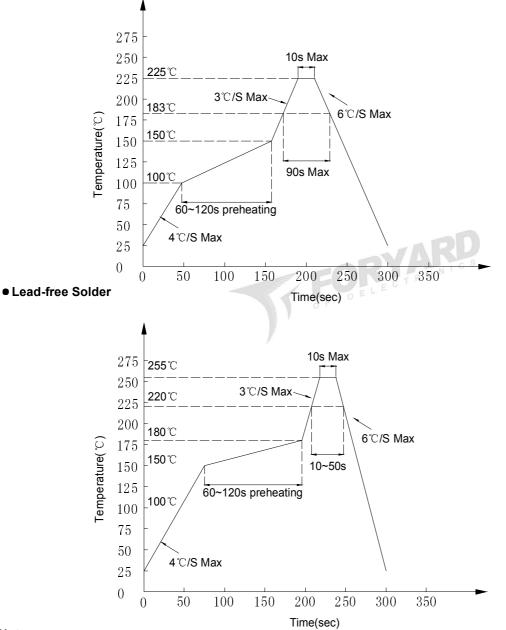


Model No.:	FYLS-5730UWC55-0.5W
Date / Rev.	2020.08.12 / A

Soldering Characteristics-

Reflow Soldering

Lead Solder



Notes:

1.Although the recommended soldering conditions are specified in above table, reflow or hand soldering at the lowest possible temperature is desired for the LEDs.

2.A rapid-rate process is not recommended for cooling the LEDs down from the peak temperature.

3.All temperatures refer to solder Pad.

Hand Soldering

Soldering temperature	300℃ Max. (25W Max.)	One time olny
Soldering time	5 ±1sec	One time only



Model No.:	FYLS-5730UWC55-0.5W
Date / Rev.	2020.08.12 / A

■ Handling of Silicone Resin LEDs-

Handling Indications

When handling the product, do not touch it directly with bare hands as it may contaminate the surface and affect on optica characteristics. In the worst cases, excessive force to the product might result in catastrophic failure due to package damage and/or wire breakage.



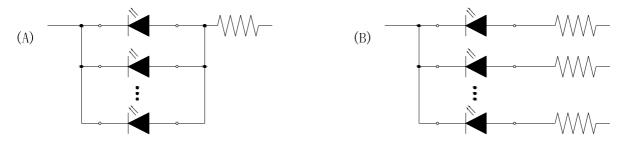
When handling the product with tweezers,LEDs should only be handled from the side and make sure that excessive force is not applied to the resin portion of the pordct. Failure to comply can cause the resin portion of the product to be cut,chipped,delaminated and/or deformed, and wire to be broken, and thus resulting in catastrophic failure.





Recommended circuit-

• In designing a circuit, the current through each LED must not exceed the absolute maximum rating specified for each LEC It is recommended to use Circuit B which regulates the current flowing through each LED. In the meanwhile, when driving LE with a constant voltage in Circuit A, the current through the LEDs may vary due to the variation in forward voltage(VF) of the LEDs. In the worst case, some LED may be subjected to stresses in excess of the absolute maximum rating.



• This product should be operated in forward bias. A driving circuit must be designed so that the product is not subjected to either forward or reverse voltage while it is off. In particular, if a reverse voltage is continuously applied to the product; such operation can cause migration resulting in LED damage.

Storage-

Storage Conditions

1. Unopened moisture barrier bag (MBB) shall be stored at temperature below $5^{\circ}C \sim 30^{\circ}C$, with humidity below $60^{\circ}RH$. 2. Before the MBB be opened, check if have the air leakage, if have, then need to bake at $65^{\circ}C \sim 70^{\circ}C$ for 24 hours.

- 3.After the MBB has been opened, the LEDs which need for reflow soldering or other soldering methods, must be used according to below:
 - a: Must finish the soldering in 12hours
 - b: Stored with the humidity below 30%RH
 - c: If not finish the soldering in 12hours, need to bake the LED again at $65\,^\circ\!C$ ~70 $^\circ\!C$ for 24hours