

Model. No.	FYSH-3528UXC-66-12V-WW8
Rev.	А

# Monocolor Flexible SMD LED PRODUCT SPECIFICATION

Model No.: FYSH-3528UXC-66-12V-WW8

## Features:

The application of soft & flexible PCB makes the strip possible to be bent into any shape as per users' needs. The viewing angle as wide as 120°and adjustable length by cutting off or connecting every three LED's enable it to be more suitable for the applications of signs, advertisings and backlights.

## **Applications:**

- ■Channel Letters
- Lighting source for shop windows
- ■Indoor Decoration Lighting
- ■Advertising Signs
- Replacement for Neon









CUSTOMER APPROVED SIGNATURES	APPROVED BY	CHECKED BY	PREPARED BY

#### NINGBO FORYARD OPTOELECTRONICS CO.,LTD.

Add:NO.115 Qixin Road Ningbo Zhejiang China Zip:315051

**Tel:** 0086-574-87933652 87927870 87922206

Fax: 0086-574-87927917

**E-mail:**Sales@foryard.com (General)

Http://www.foryard.com

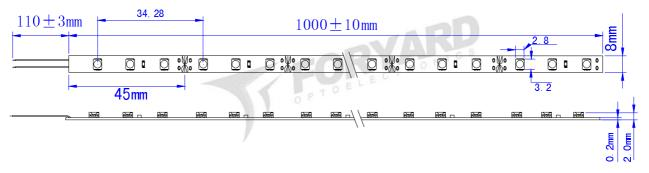


Model. No.	FYSH-3528UXC-66-12V-WW8
Rev.	Α

#### Photo



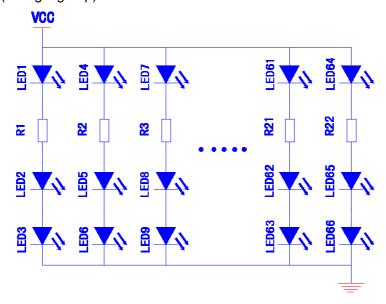
## ■ Drawing (1 meter)



#### Notes:

- 1. All dimensions are millimeters.
- 2. Tolerance is ±0.2mm unless otherwise specified.
- 3. Specifications are subject to change without notice.
- 4. Dimension: L1000\*W8\*H2mm.without prior notice.
- 5. Can be cut or connected every three LEDs.

#### ■Circuit Diagram(a single group)





Model. No.	FYSH-3528UXC-66-12V-WW8
Rev.	Α

## ■ Rating Electrical/Optical Characteristics(1 meter)

Item	Red	Yellow	Blue	Green	White	
Operation Voltage(V	DC12	DC12	DC12	DC12	DC12	
Power Dissipation(V	5.28	5.28	5.28	5.28	5.28	
Input Current(mA)	440	440	440	440	440	
Wavelength(nm)	625-635	590-594	465-475	515-525	CCT:5000K-6500K	
Single LED Luminous Intensity(MCD)	600	600	350	1200	2000	
Luminous Flux(lm)	132	132	66	264	400	
Angle(°)	120					
Operation Temperature(°ℂ)	-20~60					
single LED Operating	OPTOELE ZO					
LED Quantity(pcs)	66					
Dimension:(mm)	L1000*W8*H2mm					
Life Time(hrs)	50000					
net weight:(g)	40					
Approval			CE(NO:E8	N 08 03 57489 0	002)	

# ■ Rating Electrical/Optical Characteristics(5 meter)

Item	Red	Yellow	Blue	Green	White
Power Dissipation	26.4W	26.4W	26.4W	26.4W	26.4W
Total Length	5m±0.5mm	5m±0.5mm	5m±0.5mm	5m±0.5mm	5m±0.5mm.
Input Current(mA)	2200	2200	2200	2200	2200
Weight	200g	200g	200g	200g	200g

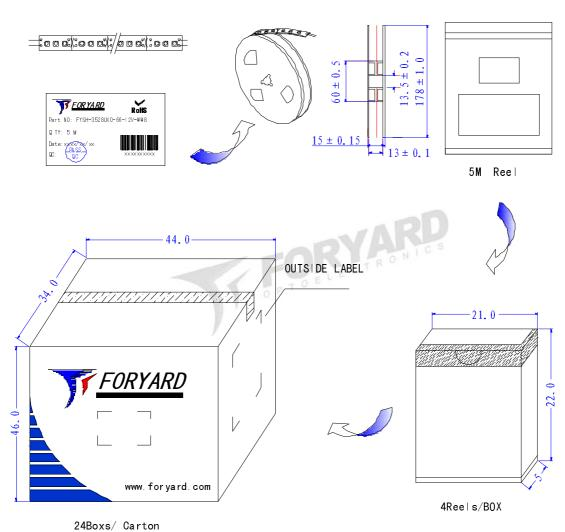


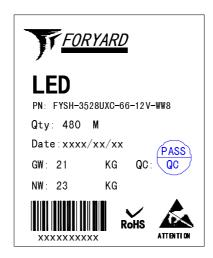
Model. No.	FYSH-3528UXC-66-12V-WW8
Rev.	Α

## ■Package(5 meters)

The backsides of all products will stick '3M' branded double-sided sticker with 8mm width.

#### Reel





OUTSIDE LABEL



Model. No.	FYSH-3528UXC-66-12V-WW8
Rev.	А

#### How to use:

- 1. Please use this product with 12V DC.
- 2. Please complete the ESD-prevention before using.
- 3. The flexible LED strips should be neither bent into right-angles nor folded.
- 4. For this product, every three LEDs on the same strip can be cut off and use separately (namely, every 100mm works as a group). Please refer to the 'Outline' for the details.
- 5. The calculating way that how many this product a power supply can upload is: the current(A) that the power supply can offer/the current distributed to each single group\*total group of this product
- 6. The strip quantity of each sting that directly connected to the power supply should not exceed 30 PCS; otherwise, the brightness of the strip at the end of the string will be dimmed because of the voltage reduction. Although a loop circuit can avoid reduction happening, one string should not connect too many strips.
- 7. The wire with gray line is anode, while the red of green oblue of yellow of white is cathode, If polarities connected in a wrong way, the strip will not be lit, but will not be damaged either. What only needs to do is changing the polarity connection.
- 8. When installing the strips in the plastic letters or characters, please try to use 3 or 4 branch wires and when doing the connection try to make the strips in a letter or character or box form a loop circuit or several loop circuits by using red and black wire to connect the strips at the end of the strokes together according to their polarities.
- 9. This product is water-proof.
- 10. When installing the strip, the double-sided adhesive tape or carpenter's glue is required to make the clip slot of the strip firmly stuck together. When using the double-sided adhesive tape, proper glass glue must be spread to avoid the strip falling off after long-time exposed in the sunlight.
- 11. The strip quantity of each sting that directly connected to the power supply should not exceed 30 pcs; otherwise, the brightness of the strip at the end of the string will be dimmed because of the voltage reduction. Although a loop circuit can avoid reduction happening, one string should not connect too many strips.
- 12.No push, squeeze or press on the components of the strip for fear damaging the components to affect the lighting effects.



Model. No.	FYSH-3528UXC-66-12V-WW8
Rev.	Α

# ■ 修改记录

日期	修改内容	工程师	版本
	-VARD		
	EO K TRONICS		
	OPTOELEG		
	7		